Features & Benefits


Balcony Profiles

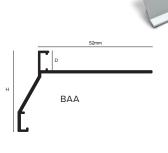
We have two shapes available – the flat surface and slope designs are both available in 10mm and 12mm in Anthracite, Matt Black or Matt Silver finishes with connectors as well as internal and external corners all available to match.

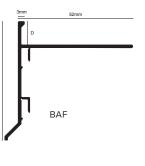
The profiles have been designed with drip edges to push the falling water away from the surface where it can stain the fascia. The large punched flanges allow for secure installation and adhesive bedding, providing protection as well as an appealing aesthetic touch to the edges of your balcony.

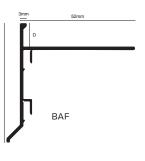
- All corners and accessories come in all 3 finishes
- Simple to install with easy fixing flanges
- · Two design shapes available
- · Durable finishes that protect against outdoor elements











у			
_			
_			
_			





Profile

Code	Description	H x D (mm)	Length (m)	Finish	Box Qty
BAA100	10mm Profile	42 x 10	2.5	17,81,82	10
BAA120	12mm Profile	44 x 12	2.5	17,81,82	10
Corners &	Accessories for BA	λA			
BACA10	Connector	10		17,81,82	1
BAEA10	External Corner	10		17,81,82	1
BAIA10	Internal corner	10		17,81,82	1
BACA12	Connector	12		17,81,82	1
BAEA12	External Corner	12		17,81,82	1
BAIA12	Internal corner	12		17,81,82	1

Code	Description	H X D (mm)	Length (m)	Finish	Box Qty
BAF100	10mm Profile	53 x 10	2.5	17,81,82	10
BAF120	12mm Profile	55 x 12	2.5	17,81,82	10
Corners &	Accessories for BA	\F			
BACF10	Connector	10		17,81,82	1
BAEF10	External Corner	10		17,81,82	1
BAIF10	Internal corner	10		17,81,82	1
BACF12	Connector	12		17,81,82	1
BAEF12	External Corner	12		17,81,82	1
BAIF12	Internal corner	12		17,81,82	1







